CASCATA CHANDELIER CEILING MOUNTING PLATE

FINISH

satin brass finish with wavy kiln glass bronze finish with wavy kiln glass polished nickel finish with wavy kiln glass

DIMENSIONS (body of fixture)

1250 x 1195 x 640 mm (w x d x h)

WEIGHT

40kg (88.2lbs)

additional support on the ceiling, or around junction box, is required for installation

OVERALL DROP

minimum 850 mm maximum on request 5650 mm supplied with 2500 mm suspension cables

ILLUMINATION

integrated LED - 50w - 2700k LED driver to be installed in the cavity driver can be placed up to 2m away from the ceiling plate

DIMMING

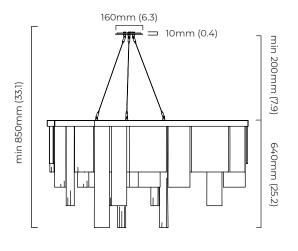
trailing edge dimmable dali option available (220-240v only)

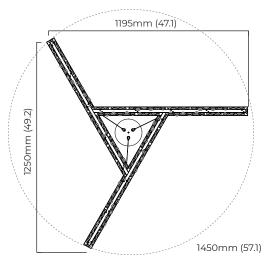
CEILING ROSE / PLATE

round ceiling plate - ø 160 x 10 mm (dia x h)

CERTIFICATION

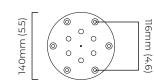




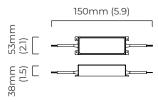




mounting plate dimensions



LED driver dimensions



^{*}Diagrams are not to scale.

SKU NUMBER	FINISH DESCRIPTION	VOLTAGE
CASCHOBZWG-CM-240	Bronze finish with wavy kiln glass	220-240V
CASCHOSBWG-CM-240	Satin brass finish with wavy kiln glass	220-240V
CASCHOPNWG-CM-240	Polished nickel finish with wavy kiln glass	220-240V
CASCHOBZWG-CM-110	Bronze finish with wavy kiln glass	110-130V
CASCHOSBWG-CM-110	Satin brass finish with wavy kiln glass	110-130V
CASCHOPNWG-CM-110	Polished nickel finish with wavy kiln glass	110-130V

CASCATA CHANDELIER CEILING ROSE

FINISH

satin brass finish with wavy kiln glass bronze finish with wavy kiln glass polished nickel finish with wavy kiln glass

DIMENSIONS (body of fixture)

1250 x 1195 x 640 mm (w x d x h)

WEIGHT

40kg (88.2lbs)

additional support on the ceiling, or around junction box, is required for installation

OVERALL DROP

minimum 880 mm maximum on request 5680 mm supplied with 2500 mm suspension cables

ILLUMINATION

integrated LED - 50w - 2700k LED driver to be installed in the ceiling rose

DIMMING

trailing edge dimmable dali option available (220-240v only)

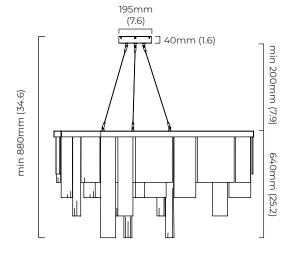
CEILING ROSE / PLATE

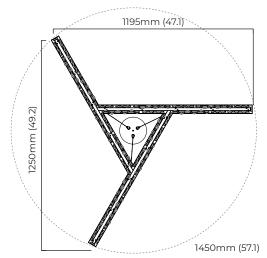
round ceiling rose - ø 195 x 40 mm (dia x h)

CERTIFICATION



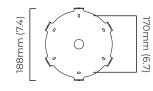








mounting plate dimensions



*Diagrams are not to scale.

SKU NUMBER	FINISH DESCRIPTION	VOLTAGE
CASCHOBZWG-CR-240	Bronze finish with wavy kiln glass	220-240V
CASCHOSBWG-CR-240	Satin brass finish with wavy kiln glass	220-240V
CASCHOPNWG-CR-240	Polished nickel finish with wavy kiln glass	220-240V
CASCHOBZWG-CR-110	Bronze finish with wavy kiln glass	110-130V
CASCHOSBWG-CR-110	Satin brass finish with wavy kiln glass	110-130V
CASCHOPNWG-CR-110	Polished nickel finish with wavy kiln glass	110-130V

CASCATA CHANDELIER CEILING MOUNTING PLATE - DALI

FINISH

satin brass finish with wavy kiln glass bronze finish with wavy kiln glass polished nickel finish with wavy kiln glass

DIMENSIONS (body of fixture)

1250 x 1195 x 640 mm (w x d x h)

WEIGHT

40kg (88.2lbs)

additional support on the ceiling, or around junction box, is required for installation

OVERALL DROP

minimum 840 mm maximum on request 5640 mm supplied with 2500 mm suspension cables

ILLUMINATION

integrated LED - 50w - 2700k LED driver to be installed in the cavity driver can be placed up to 2m away from the ceiling plate

DIMMING

dali compatible

CEILING ROSE / PLATE

round ceiling plate - ø 160 x 10 mm (dia x h)

160mm (6.3)

= 10mm (0.4)

min 200mm (7.9)

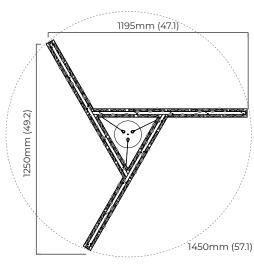
640mm (25.2)

CERTIFICATION



min 850mm (33.1)

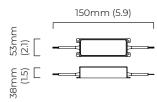






(5.5)16mm 0 0 140mm 0 0

LED driver dimensions



^{*}Diagrams are not to scale.

SKU NUMBER	FINISH DESCRIPTION	TYPE OF DALI	VOLTAGE
CASCHOBZWG-CM-DALIA-240	Bronze finish with wavy kiln glass	DALI A included - For lights that do not require aesthetic alterations. Dali can be fitted inside existent ceiling/wall recess	220-240V
CASCHOSBWG-CM-DALIA-240	Satin brass finish with wavy kiln glass	DALI A included - For lights that do not require aesthetic alterations. Dali can be fitted inside existent ceiling/wall recess	220-240V
CASCHOPNWG-CM-DALIA-240	Polished nickel finish with wavy kiln glass	DALI A included - For lights that do not require aesthetic alterations. Dali can be fitted inside existent ceiling/wall recess	220-240V



CASCATA CHANDELIER CEILING ROSE - DALI

FINISH

satin brass finish with wavy kiln glass bronze finish with wavy kiln glass polished nickel finish with wavy kiln glass

DIMENSIONS (body of fixture)

1250 x 1195 x 640 mm (w x d x h)

WEIGHT

40kg (88.2lbs) additional support on the ceiling, or around junction box, is required for installation

OVERALL DROP

minimum 880 mm maximum on request 5680 mm supplied with 2500 mm suspension cables

ILLUMINATION

integrated LED - 50w - 2700k LED driver to be installed in the ceiling rose

DIMMING

dali compatible

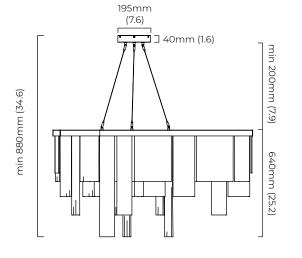
CEILING ROSE / PLATE

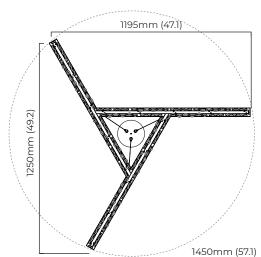
round ceiling rose - ø 195 x 40 mm (dia x h)

CERTIFICATION



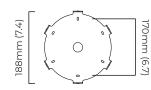








mounting plate dimensions



^{*}Diagrams are not to scale.

SKU NUMBER	FINISH DESCRIPTION	TYPE OF DALI	VOLTAGE
CASCHOBZWG-CR-DALIA-240	Bronze finish with wavy kiln glass	DALI A included - For lights that do not require aesthetic alterations.	220-240V
CASCHOSBWG-CR-DALIA-240	Satin brass finish with wavy kiln glass	DALI A included - For lights that do not require aesthetic alterations.	220-240V
CASCHOPNWG-CR-DALIA-240	Polished nickel finish with wavy kiln glass	DALI A included - For lights that do not require aesthetic alterations.	220-240V